
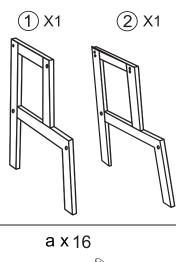
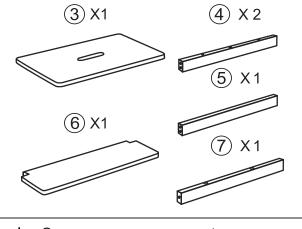
ASSEMBLY INSTRUCTION

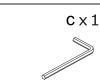


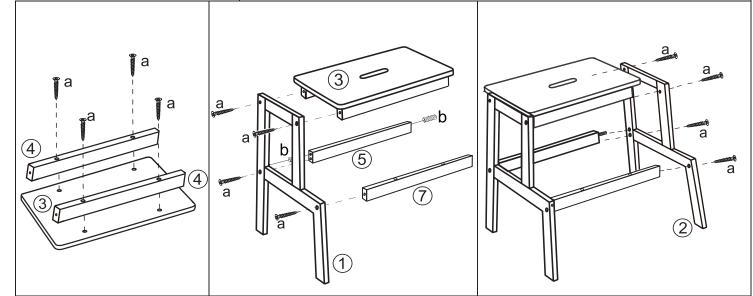


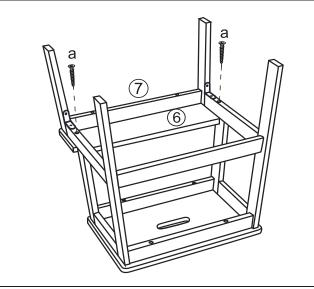


a x 16

b×2







ATTENTION!

- · Be sure you have all parts before you start assembling.
- \cdot Assemble on a clean soft carpeted surface to avoid scratching.
- Keep away from direct sunlight and water.
- Maximum safe load limit is 80kg.
- \cdot $\hfill \hfill \hf$
- For indoor use only.
- For one person use only.
- Take care if using power tools to assemble the product.

WARNING!

а

• This packaging contains small parts and sharp points, keep away from children and babies until assemble is complete.

а

7

Ensure that step stool is fully assembled before use.