

User Guide






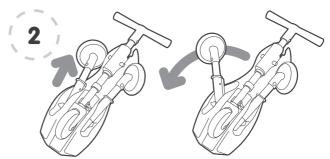
Contains small parts required for assembly.



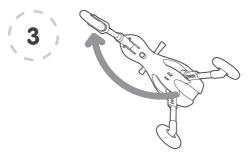
UNFOLDING SCUTTLEBUG™



The ScuttleBug TM is packaged in the folded position.



Unfold the rear wheel by pulling rear sleeve towards the wheel (shown by the arrow on the sleeve) to release it from the locked position. Pull outwards (in the direction of the arrow on image) until it locks into place. Repeat for the other rear wheel.




Hold the front wheel and pull out to release from the plastic clasp. Pull forward (in the direction of the arrow) until it locks into place.



Place the ScuttleBug^ TM on its wheels and it is ready to ride.

FOLDING SCUTTLEBUG™



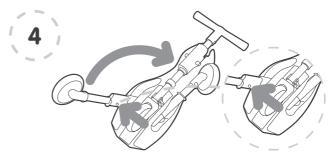
Place the ScuttleBug[™] on the floor as indicated.



Locate the circular lever on the underside of the ScuttleBug^TM, pull back (in the direction of the arrow) to unlock and release the front wheel stem.



Fold the front wheel strut down into the underbody. Pull the wheel to extend and slot into the clasp.



Fold the rear wheel by using your finger to press down the spring loaded button on the inside of the sleeve. Once fully compressed, maintain pressure on the button and slide the sleeve outwards (in the direction of the arrow shown on the rear of the sleeve) to release it from the locked position. Fold inwards (in direction of the arrow shown in the diagram) until the rear leg locks into place. Repeat for the other rear wheel.



The ScuttleBug TM is now ready for storage.



Not to be used by children over 36 months. Not to be used by a child over 20kg.

Safety Information

- Using this product could result in injury unless proper safety precautions are taken.
- · Read and understand the enclosed owners manual before letting children use this product.
- Safety equipment such as a helmet is recommended.
- · Direct adult supervision required at all times.
- · Use only in controlled environments free of potential traffic hazards and not on public streets.
- Child must maintain a hold on the handlebars at all times.
- . NEVER allow more than one child at a time to ride the product.
- NEVER use near steps, sloped driveways, hills, roadways, alleys, or swimming pool areas.
- · This toy has no brakes.
- Keep fingers and other body parts away from the product when folding or unfolding. Adult must not allow children to assist in folding or unfolding of the product.
- The product is not recommended for children under 12 months old.

Failure to use common sense and heed the above warnings presents and enhances risks or serious injury.

Care and Maintenance

- · Regularly check bolts, nuts and screws to ensure they are tight.
- · Keep your product clean. Wipe with a damp cloth to remove dust and dirt.
- Do not leave your product outside. Store indoors when not in use.
- Discontinue use of the product if any faults or problems occur.



Mookie, Flitwick, Bedfordshire, MK45 5BX, U.K.

Please email: help@mookie.co.uk

or contact our helpline on +(44)(0)1525 722769 (9am-5pm Mon-Fri)

Made in China. © Mookie 2019

www.mookie.co.uk



 Item No.
 8536
 8537
 8540/2
 8541
 8542

 8536A
 8537L
 8540A
 8541A
 8543

 8536L
 8540L
 8540L
 8541L
 8543A