
WOODEN LIMBO

Key Code: 43173778

Warning

- CHOKING HAZARD, SMALL PARTS. Not suitable for children under 3 years.
- Adult assembly required.

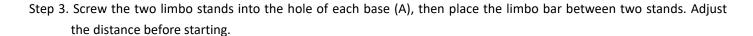
Part list

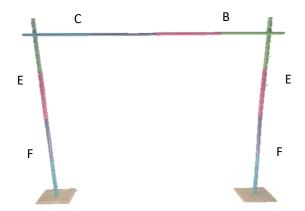


Assembly Instructions

Step 1. Screw two bars (B & C) together to make a limbo bar.

Step 2. Screw two stands (E & F) together to form a limbo stand, and repeat it for another two stands. Then insert all the dowels (D) into the holes in each limbo stand, the dowels need to go in straight.





Game rules

- 1. The aim of the game is to pass under the limbo bar at the lowest setting without touching the floor and knocking it down.
- 2. Players should stand in a line to play the game in turns.
- 3. To start the game, the limbo bar should be placed in the highest level or a desired position for all the players.
- 4. The limbo bar should be lowered one notch after everyone passes under the bar successfully in a turn.
- 5. No parts of a player may touch the bar. No parts of a player other than feet may touch the ground.
- 6. The player should face away from the limbo bar while passing under it. So if the bar is knocked, it will fall to the ground.
- 7. The winner is the player who successfully clears the lowest level in a turn.