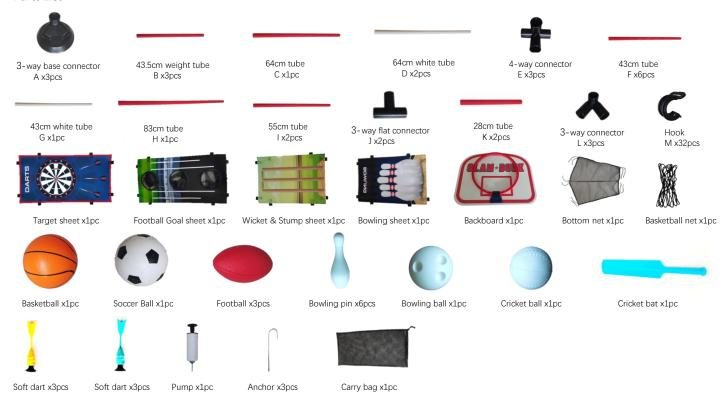
6 in 1 Games Tower

Key Code: 43237289

Warning


- CHOKING HAZARD, small parts. Not suitable for children under 3 years.
- Adult assembly required.
- This is a toy basketball system. Don't try and swing from the ring as this may cause injury.
- Do not aim at eyes or face.
- Improper installation may reduce its function, and could reasonably result in the creation of a pinching hand or collapsing hazard.

Parts List



Assembly Instructions

- Step 1. Connect 3pcs 43.5cm weight tube(B) and 3-way connector(A) together to form a triangle shape base. Fig.1
- Step 2. Insert 2pcs 64cm white tube(D) and 1pc 64cm tube(C) into the 3-way connector separately. Fig.2
- Step 3. Connect 2pcs 43cm tube(F) and 1pc 43cm white tube(G) with 4-way connector(E) together, insert into the part of step 2. Fig.3
- Step 4. Insert 1pc 83cm tube(H) and 2pcs 55cm tube(I) into the 4-way connector separately. Fig.4





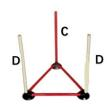
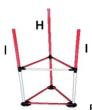


Fig.2



Fig.3



- 9.0
- Step 6. Connect 3pcs 43cm tube with 3-way connector(L) together, then insert into the part of step 5. Fig.6
- Step 7. Tie the bottom net on the frame by belt. Please refer to image Fig.7
- Step 8. Assemble 32pcs hooks(M) on each sheet through the elastic binding(Fig.8), and clip them onto the frame. Assemble basketball net on the ring of backboard, and hang it on the top of the frame. Fig.9

Step 5. Connect 2pcs 28cm tube(K) and 1pc 43cm tube with 2-way flat connector(J) together, then insert into the part of step 4. Fig.5

